# rightmove <sup>△</sup>

# The exceptional agent's guide to... Property Marketing



Properties that are well presented on Rightmove attract more interest and generate more leads. That should mean more offers for you vendor or landlord and more chance of a successful sale or let.

### Contents

3	What does it take to be
	Exceptional

**4 - 5** ..... How well are your properties presented?

### 5 ways to boost your enquiries

6 - 7	#1 Photos
8 - 9	#2 Floorplans
10 - 11	#3 Summary Description
12 - 13	#4 Property Description
14 - 15	#5 Price

# What does it take to be Exceptional?

For the 2019 Best Estate Agent Guide, we looked at over a million property listings from over 20,000 sales and lettings branches to see what the very best agents do.



The top 5% of agents are then listed in the Guide as "Exceptional".

When it comes to property marketing, an exceptional agent:

- Gets at least **34% more detail views** of each of their Rightmove listings than their competitors.
- Generates at least 46% more email leads per property than their competitors.
- Has at least 5 photos on every Rightmove listing 100% of the time. In fact, 18% of agents do this not just the top 5%.
- Has a **floorplan on every Rightmove listing** from the moment it goes live. Again, this applies to more than just the top 5% of agents – with 10% of agents always having a floorplan in sales.

This guide is designed to help your branch make steps towards becoming exceptional at marketing properties on Rightmove. Or if you're already exceptional, how to stay on top.

# How well are your properties presented?

The amount of **detail views** you get per property on Rightmove is a good indicator of how well you're marketing your properties. The more people who visit a property's page, the more likely you are to get an enquiry and an opportunity to speak to a potential applicant, vendor or landlord.

### How to measure detail views

It's easy to see how much interest each of your properties is getting on Rightmove. Simply log in to Rightmove Plus and go to the Property Performance report. You'll see how many detail views a listing has had, per day, over the time period you select. It also shows useful comparisons to previous weeks and to *similar listings*.

*Similar listings* means those properties most likely to appear alongside your property in a search on Rightmove. If a property is getting more detail views than similar listings, that's a good sign it is well presented.

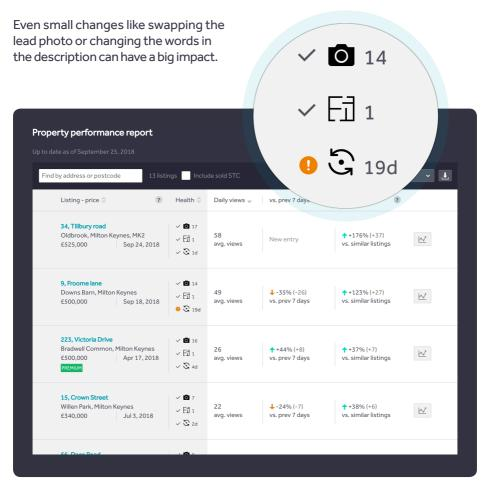
Find by address or postcode	13 listings Incl			nch avg views) Last 7 D	ays 🗸 上
Listing - price 🌲	? Health 🗘	Daily views 👻	vs. prev 7 days 🌲	vs. similar 🌲 🔹 ?	
<b>34, Tillbury road</b> Oldbrook, Milton Keynes, M £525,000 Sep 2	K2 44, 2018 ✓ 🖸 17 ✓ 🖬 1 ✓ 🕄 1d	58 avg. views	New entry	↑ +176% (+37) vs. similar listings	M
<b>9, Froome lane</b> Downs Barn, Milton Keynes £500,000 Sep 1	<ul> <li>✓ ☑ 14</li> <li>✓ El 1</li> <li>✓ Cl 1</li> <li>✓ Cl 1d</li> </ul>	49 avg. views	↓ -35% (-26) vs. prev 7 days	↑+123% (+27) vs. similar listings	K
223, Victoria Drive Bradwell Common, Milton K £500,000 Apr 1	eynes → 🖸 16 7, 2018 → 🗗 1 → 🕃 4d	26 avg. views	↑+44% (+8) vs. prev 7 days	↑ +37% (+7) vs. similar listings	

### Quickly spot opportunities to increase your views

The Health column gives you a quick indicator of properties that might be in need of a refresh. You'll see an orange exclamation mark next to one of the icons if the listing:

- Has less than 5 photos
- · Doesn't have a floorplan
- · Has gone more than 14 days without any update

Addressing those things should give an immediate boost to that property's detail views.




# **#1: Photos**

A property's photos are the first thing you'll be judged on – by buyers, tenants, vendors and landlords. They're the number one thing you need to get right. Here's how.

### Nail the basics, every time

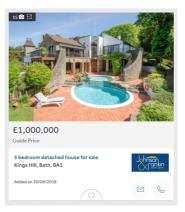
- Never list a property without photos. Your first two weeks are when a new listing will get the most interest, as it is fresh to market and will be sent out in Rightmove's instant alert emails. By launching without photos, you're missing your biggest opportunity to get viewings booked straight away.
- Launch your property with at least 5 photos, to give searchers a flavour for every room and feature of the property.
- Take exterior photos on a clear, bright day.
- Make sure interior photos are clutter-free and capture the brightness and size of rooms.
- Upload photos at the correct size. Don't upload photos smaller than 1024px wide by 683px high (as they'll look blurry), or in portrait format.



### Lead with your best image

Your property is competing with up to 24 others on a Rightmove search results page. Over 60% of traffic is on a mobile, where users will only see your first photo. Use that photo to showcase your property's best feature.

**Quick tip:** Do a quick Rightmove search on your mobile – does your property really stand out?





### **Keep it fresh**

The most active home hunters use Rightmove multiple times a day, so we recommend changing your first photo at least every 2 weeks for another chance to grab the attention of regular searchers.

If you've gone longer than 14 days without updating a listing, this is highlighted in your Property Performance Report.

### Stand out with Featured Property and Premium Listing

These products let you show off more photos on a search results page, giving you more chance to attract attention.

On average, a Featured Property generates twice as many detail views as similar listings and a Premium Listing gets 20% more views.

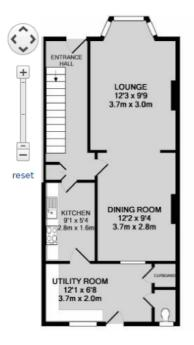


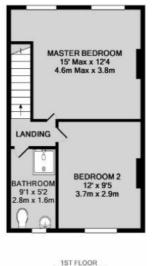
# **#2: Floorplans**

Buyers and tenants expect to see floorplans. They help them to visualise the space and to rule a property in or out. But if you're overrun with applicants, you might think "why bother?"

Remember that it's not just applicants looking at your Rightmove listings. Vendors and landlords will judge your ability to market their own property on the quality of your listings. 80% of vendors think a floorplan is essential or very useful when selling their home, along with 60% of landlords<sup>1</sup>.

That's why exceptional agents never risk uploading a Rightmove listing without a floorplan.





APPROX. FLOOR AREA 352 SQ.FT. (32.7 SQ.M.)

Source: <sup>1</sup>Property Academy Home Moving Trends Survey, 2017.

Floorplans don't need to be anything fancy, but you should bear in mind a few things.

### Load floorplans separately from your property images

If you upload a floorplan as an image, it won't appear in the floorplan tab and the search results won't show that the listing includes a floorplan. This might put some people off from viewing your listing.



### **Measure up**

Include all room dimensions and the total size of the property to help applicants visualise the space.

### Make sure it's big enough

The optimal size for a floorplan on Rightmove is **900px x 900px**.

# #3: Summary Description

After your photos, searchers will next look at how you've described a property when deciding whether to view more information. Use those 300 characters to capture attention quickly and entice someone to click, by following these top tips.

### Keep it short and sweet

Your summary text is all about convincing applicants to have a closer look at the property details. Every word counts, so make it punchy and cut out all unnecessary words.

### **Don't duplicate**

Don't repeat text that already appears on the search results page, like the number of bedrooms or the type of property. You'll just be wasting space.

### What makes it unique?

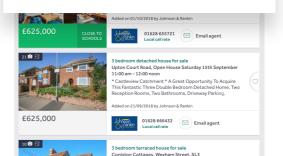
What is the stand-out feature of this property? Think about the person most likely to be attracted to that property-and talk about what would be the biggest draw for them.

## Use CAPITALS (but sparingly)

Use capital letters to make key features stand out. But only use this two or three times to make maximum impact.



A stunning END-OF-TERRACE TOWN HOUSE with OFF STREET PARKING and a GARAGE in one of Isleworth's most prestigious GATED DEVELOPMENTS. The property benefits from AMPLE STORAGE and WOODEN FLOORING and consists



Page 10

### **Best practice for summary descriptions**

Let's look at two examples.

### Example 1 - an average summary description

### 3 bedroom house for sale Kings Street, Walton-On-Thames

We are pleased to offer this attractive extended three bedroom semi-detached home, situated in the popular Rydens area, being within a short distance of both Walton and Hersham mainline stations. The accommodation briefly...

This description contains a lot of duplication and wasted words. The only new information an applicant would find out is that it's close to two stations and that it's a semi. Searchers already know the number of bedrooms and location, so everything else is not making best use of the space.

### Example 2 - an exceptional summary description

### 3 bedroom semi-detached house for sale York Gardens, TADWORTH, Surrey

A NEWLY REFURBISHED house with OFF STREET PARKING on a well-connected road in Isleworth. The property, which benefits from FITTED STORAGE, is set over three floors with the ground floor comprising a RECEPTION ROOM with a FIREPLACE, SEPARATE UTILITY ROOM, double bedroom with an EN SUITE BATHROOM a...

In this example, the agent has used the summary text to outline **nine** extra bits of information to the applicant. More than enough to grab someone's attention.

Making the most of these 300 characters can go a long way to getting more enquiries into your business.

# #4: Property Description

If you've convinced someone to view your property's detail page with great photos and summary text, your next step is enticing them to call or email you. This is where your property description comes in.

Exceptional agents make best use of their property description by following the advice below.

### Summarise the main selling points

Make use of the 10 "key features" bullet 2 bedroom flat to rent £1,200 pcm points at the top to get across your key messages in a few seconds, saving someone from reading the full description if they don't have time. or call: 0161 444 0111 Sam property AVAILABLE ACADEMIC YEAR TWO DOUBLE BEDROOMS 2018/2019 f 🔰 🔞 FIRST FLOOR APARTMENT FULLY FURNISHED fing a new place to live needn't b LARGE OPEN-PLAN LIVING BALCONY ing this p AREA ind out how to make it stand out increase your chances of I DESKS IN BEDROOMS EXCELLENT PUBLIC TRANSPORT LINKS The Property OrderStream CLOSE TO LOCAL WALING DISTANCE TO AMENITIES UNIVERSITIES

### **Keep it local**

You know your area best, so use this space to highlight what makes it a great place to live. Mention schools, transport links and the highlights of the surrounding area.

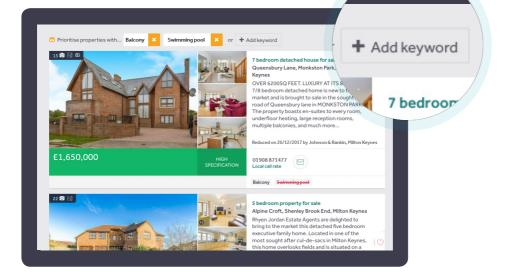
### **Motivate movers**

Mention incentives like "reduced rent over summer" or "Help to Buy" that could act as a clincher for someone deciding to get in touch.

### **Get descriptive**

You now have an applicant's full attention, so it's time to go into detail on why they can't afford to miss viewing this property. Now that you have the luxury of more space, use it to talk about features in more detail – e.g. "open plan living, suited to families" or "south-facing garden".

When someone chooses to prioritise their search by using certain keywords, it's these kind of features that applicants search for most. Your listing will then appear at the top of the search results if someone chooses to prioritise properties with those keywords - gettng you in front of more home movers.



# **#5: Price**

### Exceptional property presentation is incredibly important for generating maximum interest for your vendor or landlord. But it's not the only factor.

If you're convinced that your property presentation is spot on but a property is still not getting more detail views than similar listings, it might be time to look at the price.

Your property could be getting less views because it simply has fewer bedrooms or is in a less desirable street than similarly priced properties.

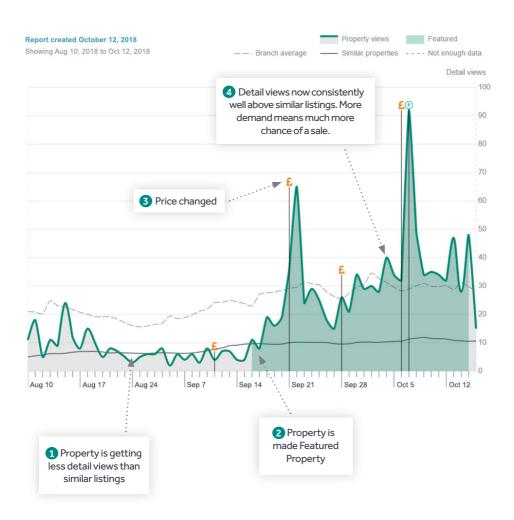
The Marketing Report in Rightmove Plus can help you have tricky price conversations with vendors and landlords. It plots the detail views a listing has had over time, and shows how these compare to similar properties. You access the Marketing Report for an individual property via the Property Performance Report.

Find by address or postcode	42 listings Inclu			anch avg views) Last 7 Day	/s 🗸 🛃	
Listing - price 🗘	😨 🛛 Health 🗘	Daily views $_{\rm w}$	vs. prev 7 days 🌐	vs. similar 🗘 🛛 🔞		
Lowes Road Bromley, Bromley, BR1 2RN £485,000 Jul 1 PREMIUM	<ul> <li>✓ ■ 13</li> <li>✓ El 1</li> <li>✓ C 1d</li> </ul>	93 avg. views	↑+27% (+20) vs. prev 7 days	↑+343% (+72) vs. similar listings		
Gardens Mai Bromley, Bromley, BR1 3FH £1,750,000 Jul 1 PREMUM	✓ ■ 25	71 avg. views	↑+6% (+4) vs. prev 7 days	↑ +115% (+38) vs. similar listings	M	Click to view this property Marketing Report
Pragnell Road London, SE12 0LF £500,000 Sep 5	<ul> <li>✓ ■ 11</li> <li>✓ E∃ 1</li> <li>✓ E∃ 1</li> <li>✓ S 60</li> </ul>	59 avg. views	New entry	↑+111% (+31) vs. similar listings	M	. A. Keting Keport

If you're continually getting less views than similar properties and have tried all the tips above, the property could be overpriced.

By reducing the price within 40 days of it being on Rightmove, you stand the best chance of being the agent that ends up selling the property.

### The Marketing Report in action



Find out more about the Marketing Report by visiting: hub.rightmove.co.uk/marketing-report

(⊳

# Create The Ultimate Listing, every time

00000000

We run a regular 45 minute live training session for agents on how to create great Rightmove listings. It goes into more detail on the points mentioned here and is ideal for new members of staff or experienced employees in need of a refresher.

Encourage your team to sign up for the next Ultimate Listing webinar at:

Hub.rightmove.co.uk/webinars

